
## Why Inpatient Medical Rehabilitation Matters

On average, patients treated in inpatient medical rehabilitation hospitals and units have better outcomes, fewer emergency room visits and live longer than similar patients treated in skilled nursing facilities.



## Over a two-year period, patients with limb

loss treated in inpatient rehabilitation hospitals and units compared to those treated in skilled nursing facilities, on average: Returned home from their initial rehabilitation hospital stay 16 days earlier



- Remained home nearly 3 months longer Lived more than 2½ months longer
- Individuals with limb loss treated in
- inpatient rehabilitation hospitals and units also experienced:







16%



43%



## compared to those treated in skilled nursing facilities, on average:

Returned home from their initial rehabilitation hospital stay 17 days earlier Remained home more than 3 months longer Lived more than 3 months longer



- Brain injury patients treated in inpatient rehabilitation hospitals and units also experienced:



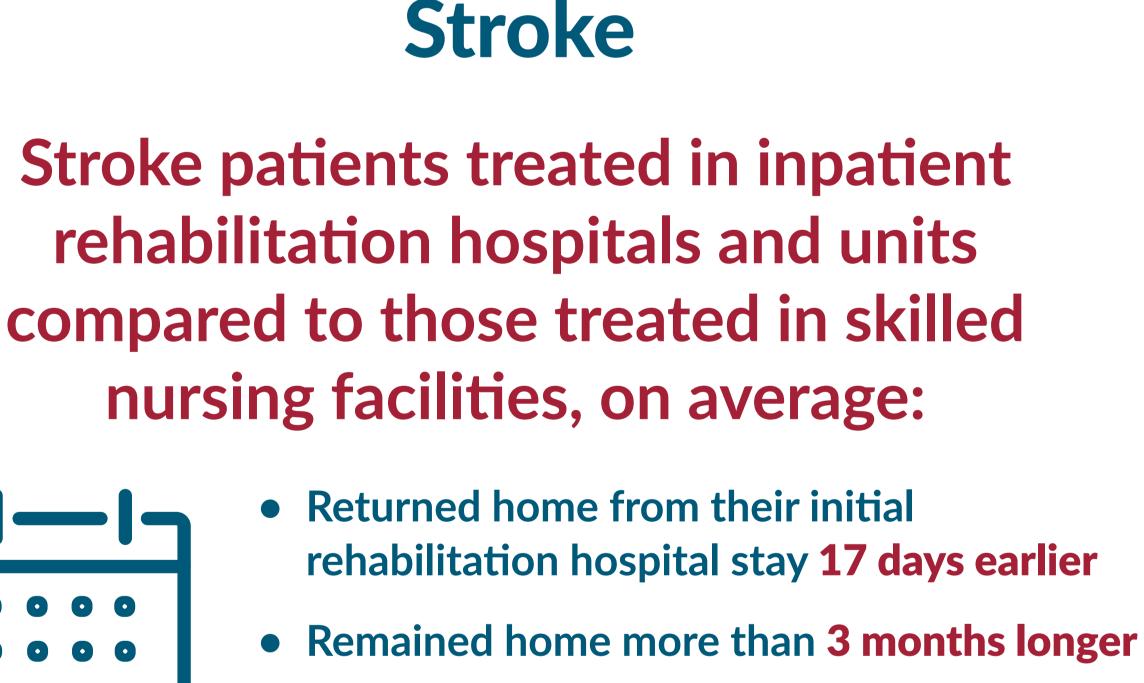
16%

Lower

**Mortality** 

Rate





Stroke patients treated in inpatient

rehabilitation hospitals and units

also experienced:



14%



Stayed alive more than 3 months longer



compared to those treated in skilled nursing facilities, on average: Returned home from their initial rehabilitation hospital stay 19 days earlier

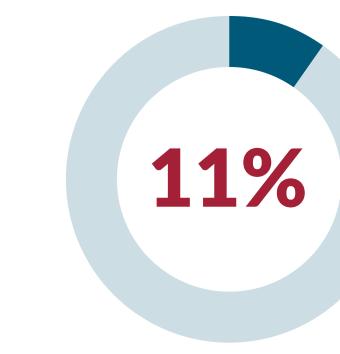
Individuals with hip fracture treated in

Remained home nearly 2 months longer

Stayed alive more than 3 months longer

inpatient rehabilitation hospital and

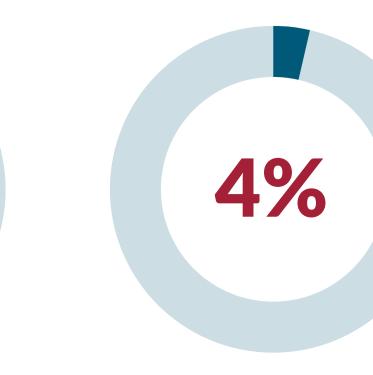
units also experienced:



Lower

**Mortality** 

Rate



**Fewer Hospital** Readmissions

Per Year

in inpatient medical rehabilitation hospitals and units and skilled nursing facilities. The study sample included more than 100,000 matched pairs of clinically similar patients,

and used Medicare data to analyze a two-year period after each illness or injury. ©2020 American Medical Rehabilitation Providers Association All Rights Reserved

Fewer Emergency

**Room Visits** 

Per Year